Laser Safety Systems for the LCLS-II and FACET-II Photo-Injectors

Igor Makasyuk, DLSO

Michael Woods, LSO

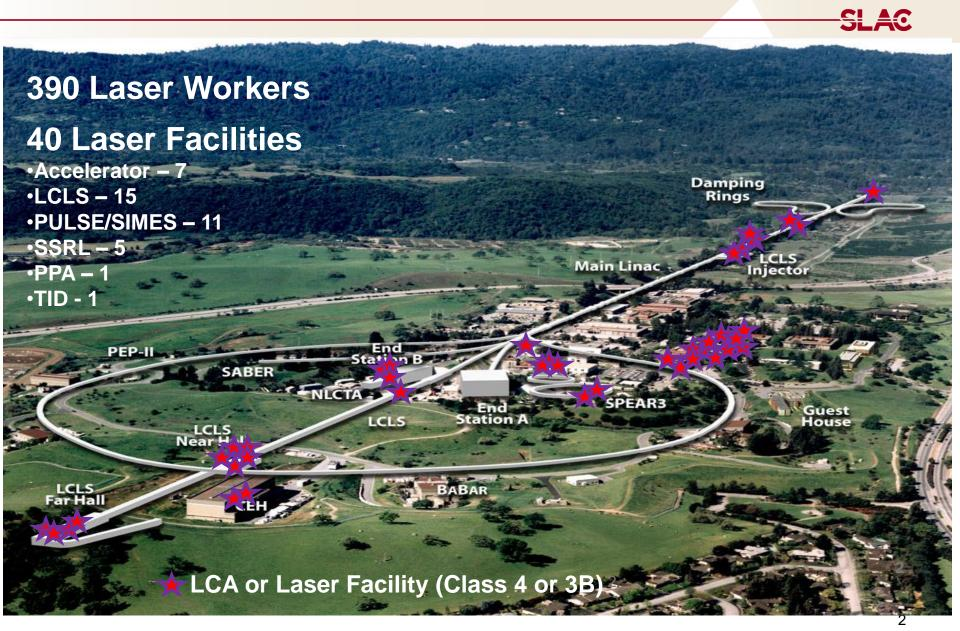
Accelerator Safety Workshop

SLAC, August 21-23, 2018





Laser Operations at SLAC



Outline

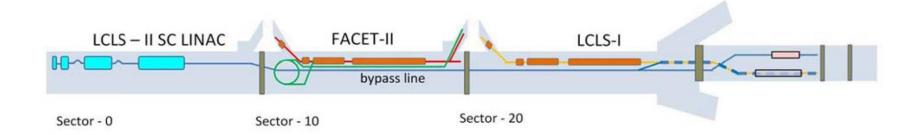


- ☐ LCLS-II and FACET-II projects
- □ Laser hazards
- ☐ Laser Safety System (LSS) principles and architecture. Operation Modes.
- ☐ FACET-II
- ☐ LCLS-II
- ☐ Safety Documents (SOP, IAT, ICD)
- □ Current Status

LCLS-II and FACET-II



- □ LCLS-II Linac Coherent Light Source the new superconducting linac-based high rep rate X-ray FEL.
- □ FACET-II (Facility for Advanced Accelerator Experimental Tests) new test facility to develop advanced acceleration and coherent radiation techniques with high-energy electron and positron beams.



Lasers and laser hazards



Optical Laser hazards (180 nm – 1 mm)

Class 3B and Class 4

- eye damage
- skin burns and fires for Class 4

Class 2 and 3R

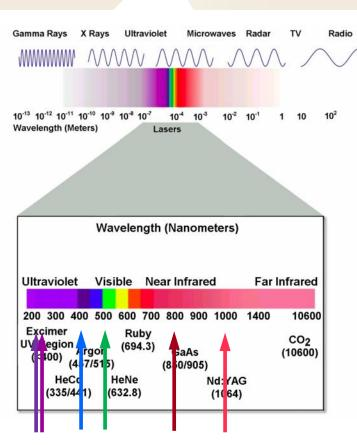
startle hazard

Class 1

- Low power or fully enclosed 3B and 4.
- Not hazardous.

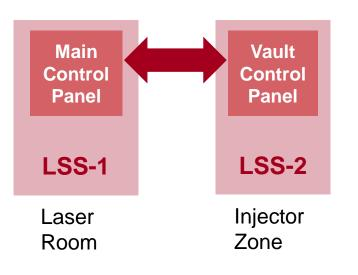
□ LCLS-II and FACET-II Photo-injector lasers:

800 nm, 1030 nm – IR. Harmonics: 400 nm, 515 nm, 267 nm, 257 nm.



Laser Safety System (LSS) – basic principles and architecture

SLAC



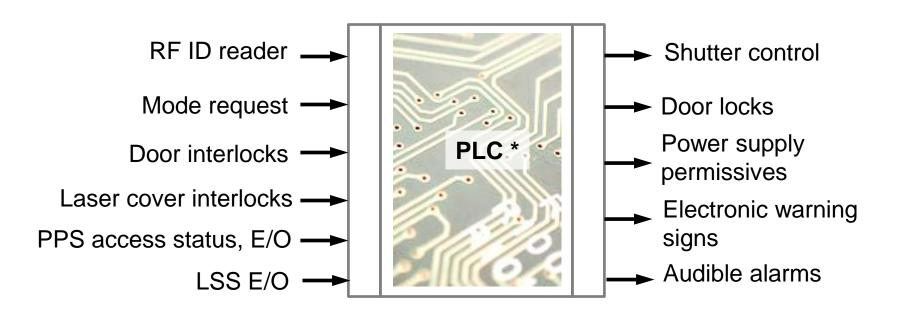
- LSS-1 for the Laser room (sources) and LSS-2 for the Injector Zone (Vault/gun) have a common PLC, but are largely independent.
- LSS-2 in the Injector Zone can admit the laser hazard in the Vault (open transport shutters) when personnel are present. Transport shutters open automatically when Injector Zone secured to be rad ready.



Laser Safety Systems (LSS) receives PPS*
signals (Injector Zone Secure and
Emergency Off) but does not provide any
input to PPS. Interface is specified in an
Interface Control Document (ICD).

^{*}PPS is the Access Control System that prevents access to RCAs when beam hazard may be present

LSS Principles



^{*} PLC – Programmable Logic Controller

Laser Room Operation Modes



Operation Mode	Accessible Class 3B or Class 4 laser?	Eyewear	
Class 1 Non- Operational	No. Laser shutters closed	None	
Class 1 Operational	No. Laser shutters open. Beam in interlocked enclosure and transport tube	None	
Class 4 Normal	Yes	Required	
Class 4 Maintenance	Yes. Laser covers are open, upbeam of safety shutter.	Required	

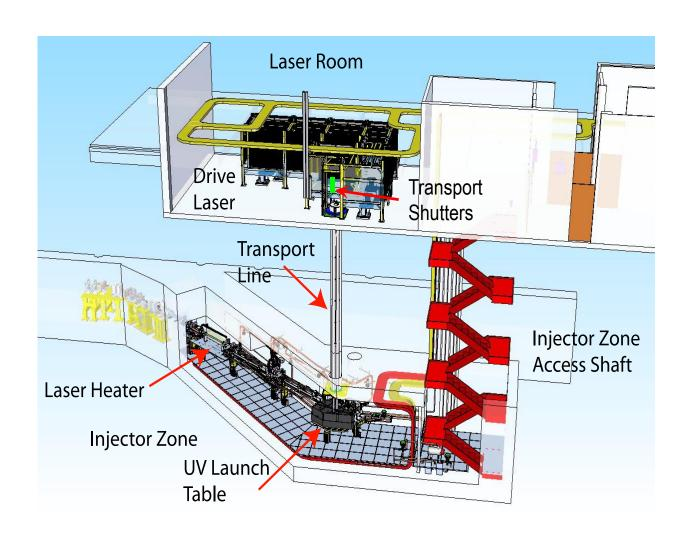
Injector Zone Operation Modes in Permitted/Controlled Access

SLAC

Operation Mode	Accessible Class 3B or Class 4 laser?	Eyewear
Class 4	Yes	Required
HeNe Alignment Laser	No. Laser Shutters are closed and disabled, but Transport Shutters are enabled and can be open.	No

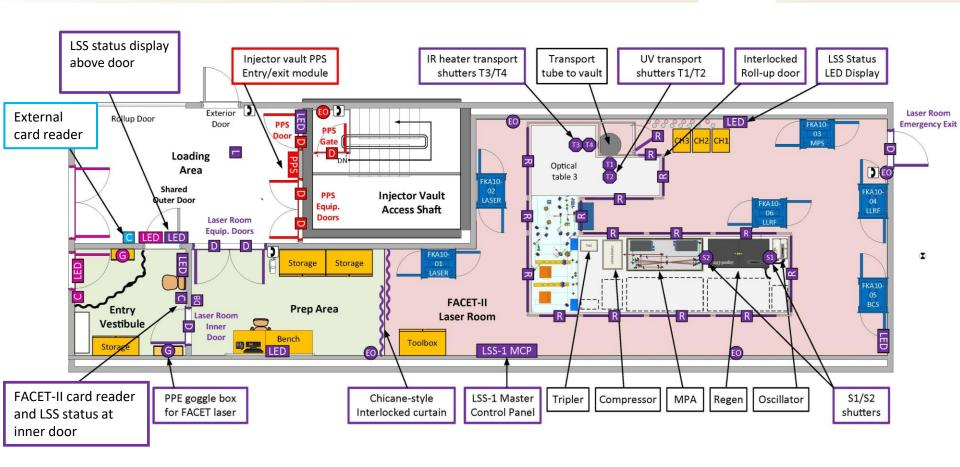
FACET-II laser system - layout

SLAC



FACET-II Laser room LCA





FACET-II Laser room





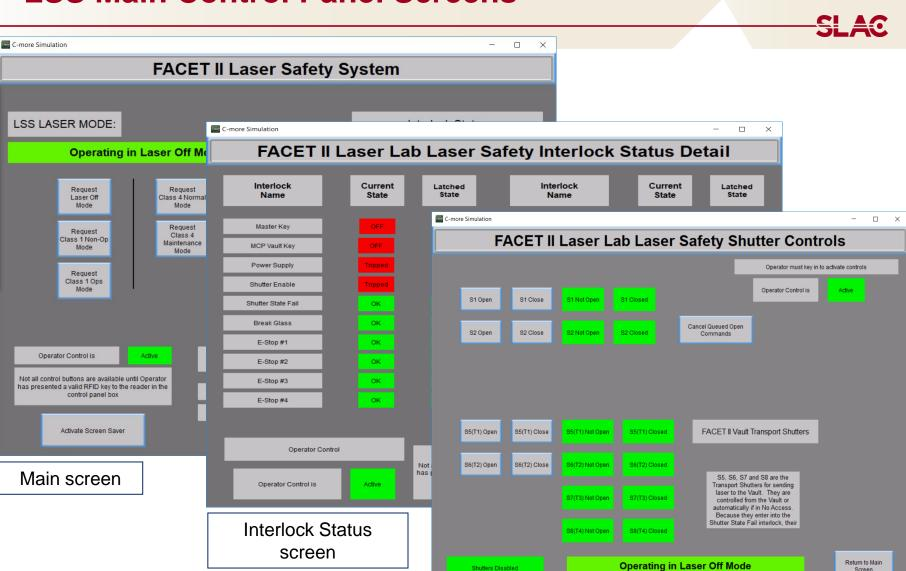








LSS Main Control Panel Screens



Shutter Status screen

FACET-II Vault

SLAC



E/O









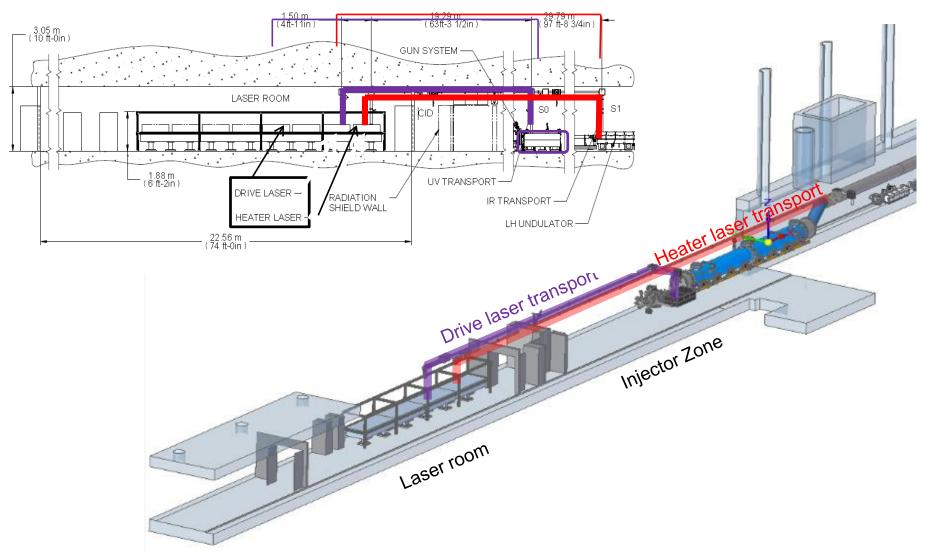






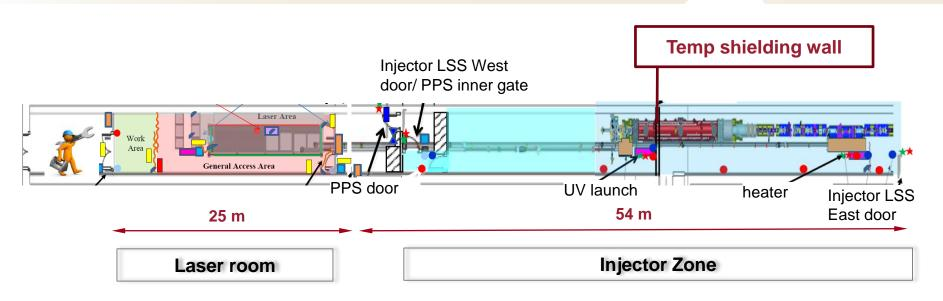
LCLS-II Photo-injector - layout





LCLS-II Laser System - layout

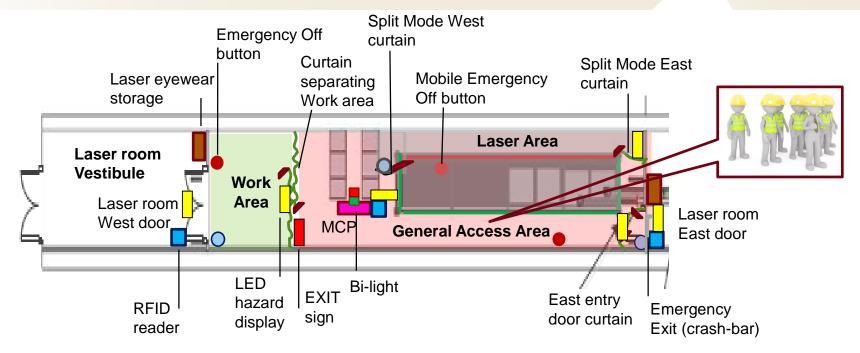




- ☐ Access to the gun area (Injector Zone) is through the laser room.
- □ **Split mode** of operation provides access of non-laser workers to the gun area in parallel with the laser work in Laser room.

LCLS-II – Laser Room Split Mode Operation






- ☐ Laser Area: Class 4 mode (laser eyewear required)
- ☐ General Access Area: Class 1 Operational mode (Laser Enclosed) no eyewear
- Entry doors can be unlocked
- Interlocks:
 - South rollup doors for laser table closed
 - 2 split mode curtains closed
 - 2 rack doors closed

LCLS-II - Split mode





Administrative controls - Documents

- □ SOP/Contract (laser hazards and controls, including LSS specification)
- ☐ Initial Acceptance Test for LSS (IAT)
- ☐ Interface Control Document (ICD) for LSS-PPS Interface





Standard Operating Safety (Building 001, LC

LCLS-II I

Stanford Linear Accelerator Center

Stanford Synchrotron Radiation Laboratory

Procedure Number: 262-100-45 Revision C00

Author: Sasha Gilevich Department: LCLS LST Location: Building 001, LCLS-II Injector and I

Date: TBD

Laboratory Phones: 1800, 1843

APPROVAL OF SOP AND LASER SAFETY (DESCRIBED HEREIN:

Electronic Approval

Approver Sasha Gilevich, System Laser Safety Officer (SI Steve Edstrom, LCLS Laser Engineer Ian Evans, LCLS-II ES&H Manager Mike Woods, SLAC Laser Safety Officer (LSO)

LCLS-II	Injector	Laser	Ro
---------	----------	-------	----

Author: Perry Anthony, Laser Safety Sy

Nathan Torkaman, Laser Safety

Reviewed:

Sasha Gilevich, System Laser S

Reviewed:

Safety	PPS to LSS Interface Control and System Configuration Document (ICD)				
Systems	DCO No.	Released By:	Effective Date	Document No.	Rev.
Department	0831	Reference Only	1 Mar 17	CD-SS-PPS-07-11-07	02

COIII	terits	
1.0	Purpose	2
2.0	Scope	2
3.0	Glossary	2
4.1	Map.	4
4.2	LSS Laser Controlled Area (LCA)	5
4.3	INJ\LI00 PPS Zone	5
4.4	Injector Chicane	5
4.5	Area of Refuge (AoR)	6
4.6	LSS Laser Curtain	6
4.7	East LSS\PPS gate	6
5.0	Departmental Responsibilities:	8
5.1	EED Safety Systems (PPS)	8
5.2	LCLS-II Controls and Data Systems, User Safety Systems (LSS)	8
5.3.	LCLS-II Injector Laser Group	9
6.0	System Roles	10
6.1	LSS	10
6.2	PPS	10
6.3	Common controls implemented by PPS	10

LCLS-II and FACET-II – Current status



☐ FACET-II:

- Laser room fully approved for operations
- Injector Vault: LSS validation and IAT underway

☐ LCLS-II:

- Laser room fully approved for operations
- Injector zone September 2018

Thank you!

